
WARNINGS! Only fill in one line f	for your school or institu	tion.	CMS	only!													CMS	only								
Do not overwrite an		uon.																								
Do not edit or chang	ge the plots.																									
CMS Report Pa	age																									
				of events f																						= ф1-ф
Student 1 Example Name1	Student 2 Example Name 2	Dataset (use id in iSpy) Example dataset number	10 2	30 50 1		0 110	130 150	0 170 2		10 23	0 250 2		290 3 1	310 3	30 35 2	0	10	30	50	70	90 1	110 1		1	1	
_xampic reamer	Example Name 2	Example dataset number				_							İ					Ė		_						
		sums>	2	0 1	0	2 0	1 (0 2	0	1 (0 2	0	1	0	2	0	0	1	0	2	0	1	0	1 0)	


WARNINGS!		CMS only!				CMS o	nlv!				
	your school or institution	oo oy.					,				
Do not overwrite anyon											
Do not edit or change to	he plots.										


WARNINGS!		CMS only!				CMS o	nlv!				
	your school or institution	oo oy.					,				
Do not overwrite anyon											
Do not edit or change to	he plots.										



WARNINGS!			CMS only!				CMS or	ılv!				
	your school or institution	n.	Sind Ging.				00 0.	.,.				
Do not overwrite anyon												
Do not edit or change to	he plots.											

WARNINGS!		CMS only!				CMS	only				
	your school or institution	oo oy.				-					
Do not overwrite anyon											
Do not edit or change to	he plots.										





WARNINGS!		CMS only!				CMS o	nlv!				
	your school or institution	oo oy.					,				
Do not overwrite anyon											
Do not edit or change to	he plots.										

WARNINGS!		CMS only!				CMS c	nlv!				
	your school or institution	oo oy.					,				
Do not overwrite anyon											
Do not edit or change to	he plots.										

WARNINGS!			CMS only!			CM	S only!			
Only fill in one line for	your school or institution	1.								
Do not overwrite anyon	e else's data.									
Do not edit or change t	he plots.									

WARNINGS!			A	TLAS	S on	ly!																ATL	AS o	nly!						
Only fill in one line for Do not overwrite anyor	your school or institution. ne else's data.																													
	the plots in the plot tabs																													
ATLAS Report P	age																													
										of PH																		of Δ		
Student 1 Example Name 1	Student 2 Example Name 2	Dataset (use id in Hypatia) Example dataset number		10	1	50	70 2		110		2		190	210	230		1		1		350	10		2			0 11	0 13	2	60 17
		sums>												0														0 :		
				0	1	0	1	0	1	0	1	0	1	0	1	0	1	0	1	0	1	1	C	1.4	l. () .	1	0 1.4	14	0
				10	30	50	70	90	110	130	150	170	190	210	230	250	270	290	310	330	350									

WARNINGS!		ATLAS	only!						ATLAS or	nly!		

WARNINGS!		ATLAS	only!						ATLAS	only!		

WARNINGS!		ATLA	AS on	ly!						ATL	.AS on	ly!		
			f											

WARNINGS!		ATLAS	S only	1						A	ΓLAS or	nly!		

WARNINGS!		ATLA	S on	ly!						ATL	AS onl	y!		

WARNINGS!		ATLA	S on	ly!						ATL	AS on	ly!		

WARNINGS!		ATLA	S on	ly!						ATL	AS on	ly!		

WARNINGS!		ATLA	S on	ly!						ATL	AS onl	y!		

WARNINGS!		ATLA	S onl	y!						ATL	AS only!		

