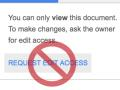
#### O View only -

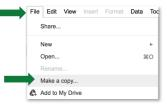


#### How to use this template:

This is a view-only file and cannot be edited.

Create your own copy of this template to edit.

In the menu, click File > Make a copy...



## PDCA Project Template Example

Fill in the non-shaded cells only. Data will populate in the shaded cells.

Project Name	Reduce Software Bug Resolution Time
Process	Bug Tracking and Resolution Workflow
Team Leader	Mateus Tobin
Cycle No.	1

# Act - Plan

Try 🗾 smartsheet for free

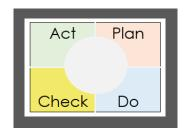


Sarah Goodwin	128.00	37%	MM/DD/YY
Project Manager	Expected Hours	Progress	Updated

PDCA Stage	Actions	Responsible	Due Date	Duration (in hours)	Percent Complete	Status	Takeaways / Notes
Plan	Analyze current bug resolution process	Team	MM/DD/YY	6.0	100%	Completed	Developers have varied interpretation of severity.
Plan	Brainstorm solutions for faster resolution	Team	MM/DD/YY	8.0	80%	In Progress	Automating bug categorization can save time.
Plan	Select optimal solution for bug tracking	Team	MM/DD/YY	4.0	100%	Completed	Implement automatic severity tagging in software
Plan	Develop action plan for process changes	Lead Dev	MM/DD/YY	4.0	100%	Completed	Clear ownership reduces confusion in execution.
Do	Implement the new bug categorization system	DevOps	MM/DD/YY	24.0	100%	Completed	Initial hiccups in integration, but solved quickly.
Do	Test the new system on a pilot project	QA Team	MM/DD/YY	12.0	90%	In Progress	QA feedback loops were slower than expected.
Do	Gather feedback from developers and testers	QA Lead	MM/DD/YY	8.0	50%	In Progress	Mixed feedback; system needs minor adjustments
Check	Analyze bug resolution data post- implementation	QA Lead	MM/DD/YY	8.0	10%	In Progress	
Check	Evaluate whether resolution time meets targets	Team	MM/DD/YY	6.0	0%	Not Started	
Check	Share results with stakeholders	Manager	MM/DD/YY	2.0	0%	Not Started	
Act	Adjust categorization algorithm based on feedback	Lead Dev	MM/DD/YY	6.0	6%	In Progress	
Act	Update bug tracking documentation	Team Lead	MM/DD/YY	4.0	0%	Not Started	
Act	Roll out system-wide implementation	IT Manager	MM/DD/YY	24.0	0%	Not Started	
Act	Train team on updated process	QA Lead	MM/DD/YY	12.0	0%	Not Started	
Plan	Action	Name	MM/DD/YY	0.0	0%	Not Started	
Plan	Action	Name	MM/DD/YY	0.0	0%	Not Started	
Do	Action	Name	MM/DD/YY	0.0	0%	Not Started	

#### Dashboard by Stage

Completion	Do	Completion
100%		
80%		
100%		
100%		
	Implement the new bug categorization system	100%
	Test the new system on a pilot project	90%
	Gather feedback from developers and testers	50%
	100% 80% 100%	100% 100%   80% 100%   100% Implement the new bug categorization system   Test the new system on a pilot project



You can only <b>view</b> this document. To make changes, ask the owner for edit access		How to use this template: This is a view-only file and cannot be edited. Create your own copy of this template to edit. In the menu, click File > Make a copy				Edit View Share New Open Rename Make a copy	Insert For	mat Data To ⊧ ≋O
Action		0%			<b>C</b> + <i>F</i>	Add to My Drive	9	
Action		0%						
			Action	09	%			
Check		Completion	Act	Comple	etion			
Analyze bug resolution data post-implementation		10%						
Evaluate whether resolution time meets targets		0%						
Share results with stakeholders		0%						
			Adjust categorization algorithm based on feedback	69	%			
			Update bug tracking documentation	09	%			
			Roll out system-wide implementation	09	%			
			Train team on updated process	09	%			
						_		

# CLICK HERE TO CREATE IN SMARTSHEET

### PDCA Project Template

Fill in the non-shaded cells only. Data will populate in the shaded cells.

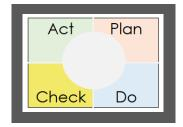
Project Name	
Process	
Team Leader	
Cycle No.	



Project Manager		Expected Hours Progress		Updated		-	
				0%	MM/	DD/YY	
PDCA Stage	Actions	Responsible	Due Date	Duration (in hours)	Percent Complete	Status	Takeaways / Notes
Plan			MM/DD/YY	0.0	0%	Completed	
Plan			MM/DD/YY	0.0	0%	In Progress	
Plan			MM/DD/YY	0.0	0%	Completed	
Plan			MM/DD/YY	0.0	0%	Completed	
Do			MM/DD/YY		0%	Completed	
Do			MM/DD/YY			In Progress	
Do			MM/DD/YY			In Progress	
Check			MM/DD/YY		0%	In Progress	
Check			MM/DD/YY			Not Started	
Check			MM/DD/YY			Not Started	
Act			MM/DD/YY		0%	In Progress	
Act			MM/DD/YY			Not Started	
Act			MM/DD/YY			Not Started	
Act			MM/DD/YY			Not Started	
Plan			MM/DD/YY			Not Started	
Plan			MM/DD/YY			Not Started	
Do			MM/DD/YY			Not Started	

#### Dashboard by Stage

Plan	Completion	Do	Completion
	0%		
	0%		
	0%		
	0%		
			0%
Check	Completion	Act	Completion



0%	
	0%

# KEY DROPDOWNS - DO NOT DELETE

PRIORITY
Completed
In Progress
Not Started

Any articles, templates, or information provided by Smartsheet on the website are for reference only. While we strive to keep the information up to date and correct, we make no representations or warranties of any kind, express or implied, about the completeness, accuracy, reliability, suitability, or availability with respect to the website or the information, articles, templates, or related graphics contained on the website. Any reliance you place on such information is therefore strictly at your own risk.