



Welcome to PLC

Tuesday, August 20, 2024

W. H. ADAMSON HIGH SCHOOL

STRATEGIC PRIORITIES



HIGH STUDENT ACHIEVEMENT

Extended Learning Opportunities

Look Back PLCs
Individualized Academic Achievement Plans

Mentorship Programs

Student-Adult Relationships



HIGH-QUALITY INSTRUCTION

High-Quality PD
Engagement
1st Good Instruction
Instructional Best Practices
Look Forward PLCs
Coaching & Feedback Support
Industry Standard Resources
Reading and Writing Across the Curriculum



SCHOOL PRIDE & SPIRIT

Culture Calendars Student-Staff
Spirit Days
Extra-curricular and Co-curricular Activities
Whole Child Wrap Around Services
Community Outreach
Employee, Parent, & Family Support

W. H. ADAMSON

VISION

To empower life-long learners who are prepared to reach their full potential and be competitive in a 21st-century society.

MISSION

As a unified force, we will implement student-centered best practices and systems for accountability to close achievement gaps.

MOTTO

TAGLINE

All Together, Adamson

Leopard Pride Never Dies

GOALS

90*60*30





Agenda:

- 1. Do Now
- 2. Celebrations
- 3. PLC Structure Review
- 4. Work Time

DOL: Educators will have their TAP Sheet + Look Forward completed before we leave

SC:

- 1. I can break down the TEK
- 2. I can create success criteria and plan for misconceptions
- 3. I can craft probing/leading questions
- 4. I can create my "I/We Do" Script and plan for student writing and discourse





Agenda:

- 1. Do Now
- 2. Celebrations
- 3. PLC Structure Review
- 4. Work Time

DOL: Educators will have their TAP Sheet + Look Forward completed before we leave

SC:

- 1. I can break down the TEK
- 2. I can create success criteria and plan for misconceptions
- 3. I can craft probing/leading questions
- 4. I can create my "I/We Do" Script and plan for student writing and discourse



DO NOW

SILENT & SOLO

- 1. Find a photo that represents YOU as a place!
- 2. Write an explanation. How does this place represent you?
 - i. ____ represents me because...
 - ii. I am like _____ because...
- 3. Be ready to share out!







Celebrations

IB and Thinking Routines

- 1. Word association clouds
- 2. Give One, Get One
- 3. Main, Side, Hidden

Team Work

- 1. Co-Teaching
- 2. Combining classes

IFL

1. Started on Task Sheet #1



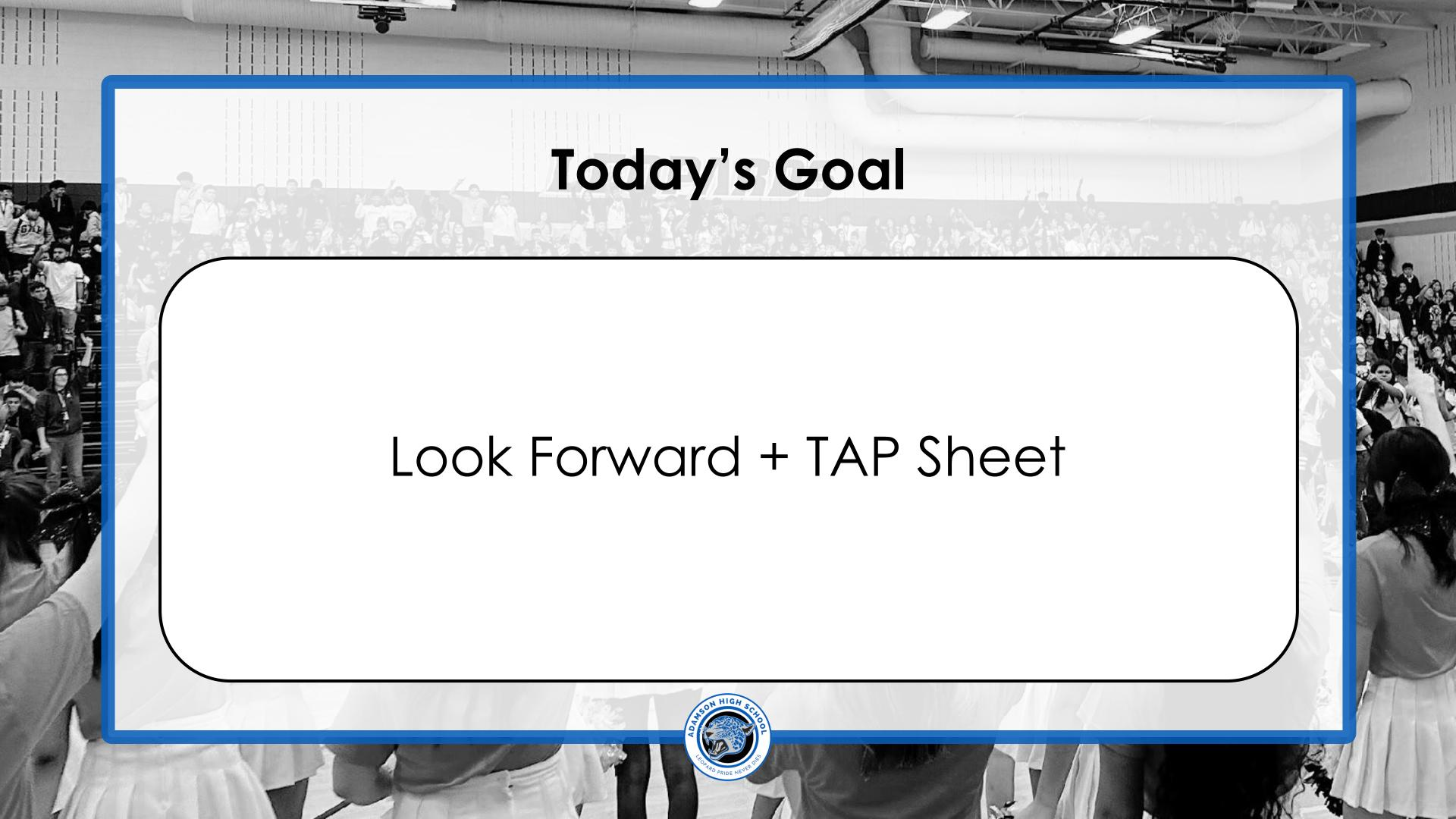
PLC Structure

Tuesday, Thursday, and every B day Friday

- Tuesday-
 - Look Forward+TAP Sheets
 - Look Back + RAP Sheets, week after assessments
- Thursday-
 - Role play and work time

Upcoming

• Thursday, August 29th-PD: Data



STOPHERE FOR TODAY



Welcome to PLC

Thursday, August 22, 2024

DO NOW

SILENT & SOLO

- 1. Think about YOU as a fictional character! NOT TEACHER YOU. YOU AS A PERSON!!
- 2. Write an explanation. How does this character represent you?
 - i. ____ represents me because...
 - ii. I am like _____ because...
- 3. Be ready to share out!





W. H. ADAMSON HIGH SCHOOL

STRATEGIC PRIORITIES



HIGH STUDENT ACHIEVEMENT

Extended Learning Opportunities

Look Back PLCs
Individualized Academic Achievement Plans

Mentorship Programs

Student-Adult Relationships



HIGH-QUALITY INSTRUCTION

High-Quality PD
Engagement
1st Good Instruction
Instructional Best Practices
Look Forward PLCs
Coaching & Feedback Support
Industry Standard Resources
Reading and Writing Across the Curriculum



SCHOOL PRIDE & SPIRIT

Culture Calendars Student-Staff
Spirit Days
Extra-curricular and Co-curricular Activities
Whole Child Wrap Around Services
Community Outreach
Employee, Parent, & Family Support

W. H. ADAMSON

VISION

To empower life-long learners who are prepared to reach their full potential and be competitive in a 21st-century society.

MISSION

As a unified force, we will implement student-centered best practices and systems for accountability to close achievement gaps.

MOTTO

TAGLINE

All Together, Adamson

Leopard Pride Never Dies

GOALS

90*60*30





Agenda:

- 1. Do Now
- 2. TAP Sheet Presentation
- 3. Work Time
- 4. Teaming Work-assessment

DOL: Educators will have their first 3 weeks of lesson plans, TAP sheet, and plan for reteaching complete by the end of PLC.

SC:

- 1. I will complete first 3 weeks of lesson plans
- 2. I will complete the Tap Sheet for next week.
- 3. I can present my TAP sheet to a partner who does not teach my content area.
- 4. I will identify with the content team how to spiral in misconceptions with student groups after assessment.



01:00



Tap Sheet Share Out

Directions: Everyone will be sharing their TAP sheet and reasoning + getting feedback for upgrades!

Partner 1- Presenting

- 1. Partner ONE- Take 1 minute to present your TAP sheet
- 2. Partner TWO- Take 30 seconds to ask questions
- 3. Partner ONE- Take 30 seconds to validate what you heard, answer the questions, and explain

Partner 2- Presenting

- 4. Partner TWO- Take 1 minute to present your TAP sheet
- 5. Partner ONE- Take 30 seconds to ask questions
- 6. Partner TWO- Take 30 seconds to validate what you heard, answer the questions, and explain

STOPHERE FOR TODAY



Welcome to PLC

Tuesday, August 27, 2024

DO NOW

SILENT & SOLO

- 1. Find a photo that represents YOU AS A PLACE!
- 2. Write an explanation. How does this place represent you?
 - i. ____ represents me because...
 - ii. I am like _____ because...
- 3. Be ready to share out!











- 1. Open a browser tab, and type in: pz.harvard.edu/thinking-routines
- 2. Change the "by thinking subject" drop down to a content that honors your classroom and teaching
- 3. Scroll down, and find the section on the website that matches your Thinking Routine category and color
- 4. Explore the GREEN routines
 - i. See the links under "Resources" on the redirected page to read about the routine
- 5. Find the one you connect with the most and write:
 - i. Brief description of the thinking routine
 - ii. Explain how YOU would use this in your content
- 6. Be ready to share out!

W. H. ADAMSON HIGH SCHOOL

STRATEGIC PRIORITIES



HIGH STUDENT ACHIEVEMENT

Extended Learning Opportunities

Look Back PLCs
Individualized Academic Achievement Plans

Mentorship Programs

Student-Adult Relationships



HIGH-QUALITY INSTRUCTION

High-Quality PD
Engagement
1st Good Instruction
Instructional Best Practices
Look Forward PLCs
Coaching & Feedback Support
Industry Standard Resources
Reading and Writing Across the Curriculum



SCHOOL PRIDE & SPIRIT

Culture Calendars Student-Staff
Spirit Days
Extra-curricular and Co-curricular Activities
Whole Child Wrap Around Services
Community Outreach
Employee, Parent, & Family Support

W. H. ADAMSON

VISION

To empower life-long learners who are prepared to reach their full potential and be competitive in a 21st-century society.

MISSION

As a unified force, we will implement student-centered best practices and systems for accountability to close achievement gaps.

MOTTO

TAGLINE

All Together, Adamson

Leopard Pride Never Dies

GOALS

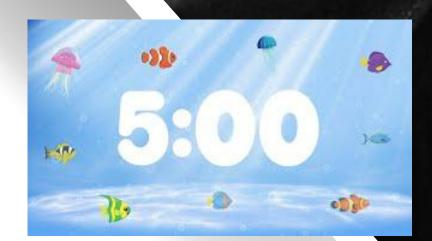
90*60*30



Constructing LG/SC

- BIO.1.F The student is expected to organize quantitative and qualitative data using scatter plots, line graphs, bar graphs, charts, data tables, digital tools, diagrams, scientific drawings, and student-prepared models;
 - 1. What are we expecting students to KNOW by the end of this lesson?
 - 2. How will students SHOW us that they have mastered it?

3. Identify on white board and construct LG/SC.





Agenda:

- 2. Exemplar review/
- 3. Reiterate Expectations
- 4. Teaming Work Time

DOL: Educators will create LG/SC for next weeks high leverage TEK. Educators will 1. LG/SC construction also create exemplars that will reflect student expectations and opportunities for questions, engagement, and collaboration.

SC:

- 1. I can create LG/SC through using a know/show chart to break down TEKs.
- 2. I can identify misconceptions within an activity
- 3. I can preplan questions that push thinking
- 4. I can preplan cues for engagement and collaboration on my exemplar.
- 5. I can collaborate recreating exemplars my content team.



Announcements

1



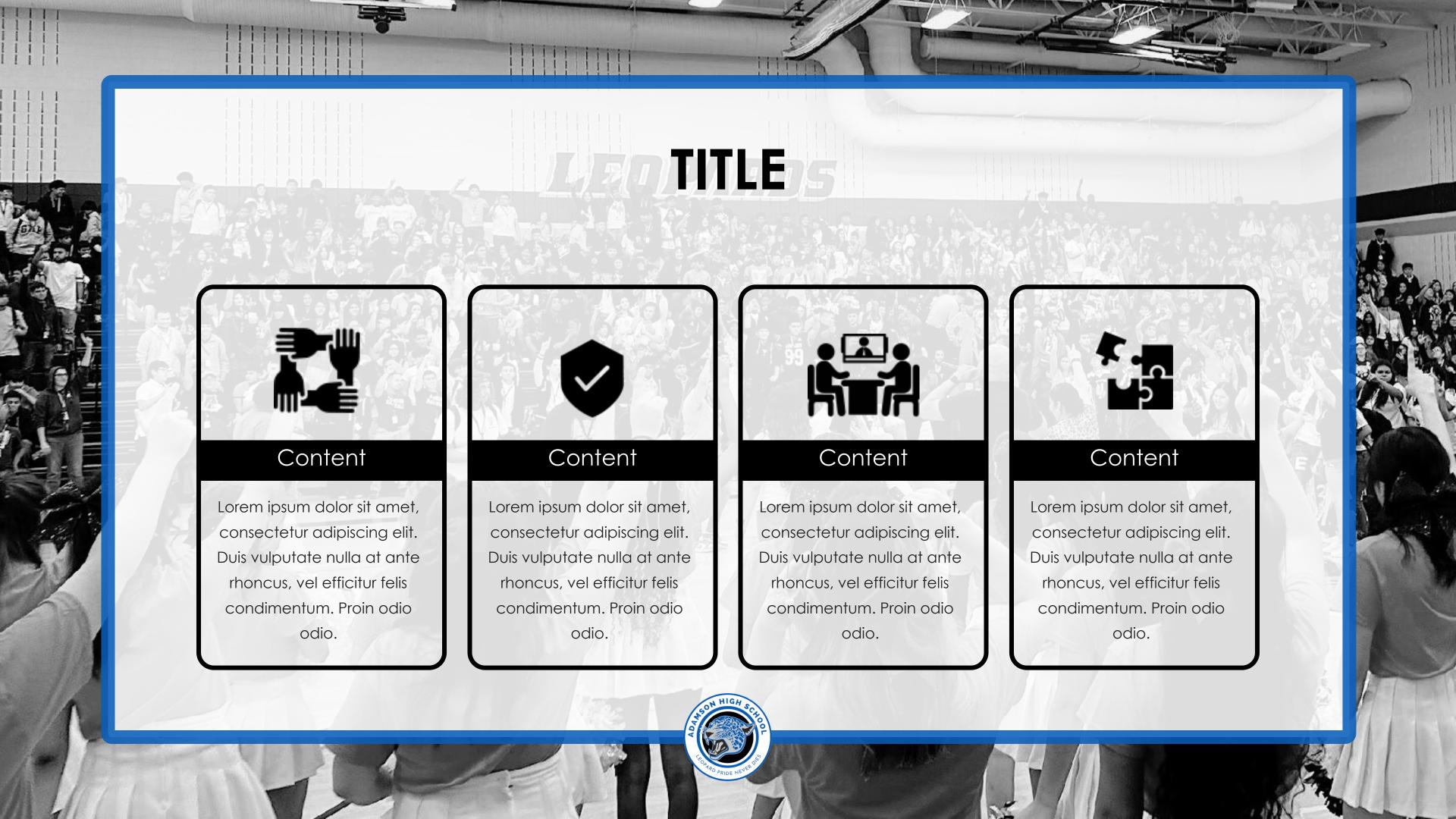
Announcements

- 1. SLO is upcoming
- 2. Student badges in class
- 3. Class leveling
- 4. Lesson plan due day is now Monday
- 5. Academic UIL coaching open for \$
- 6. Clarify ENGAGEMENT



AGENDA

- 1. Do Now-Thinking Routines Exploration
- 2. Announcements
- 3. Reiterate Expectations
- 4. Teaming Work Time
 - i. Two weeks ahead on lesson plans
 - ii. TAP sheets
 - iii. Ready to roleplay

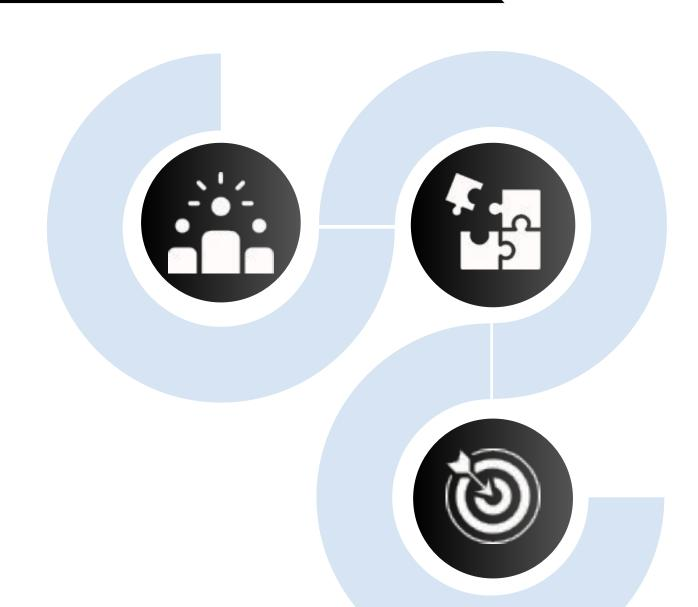


TITLE

Content 1

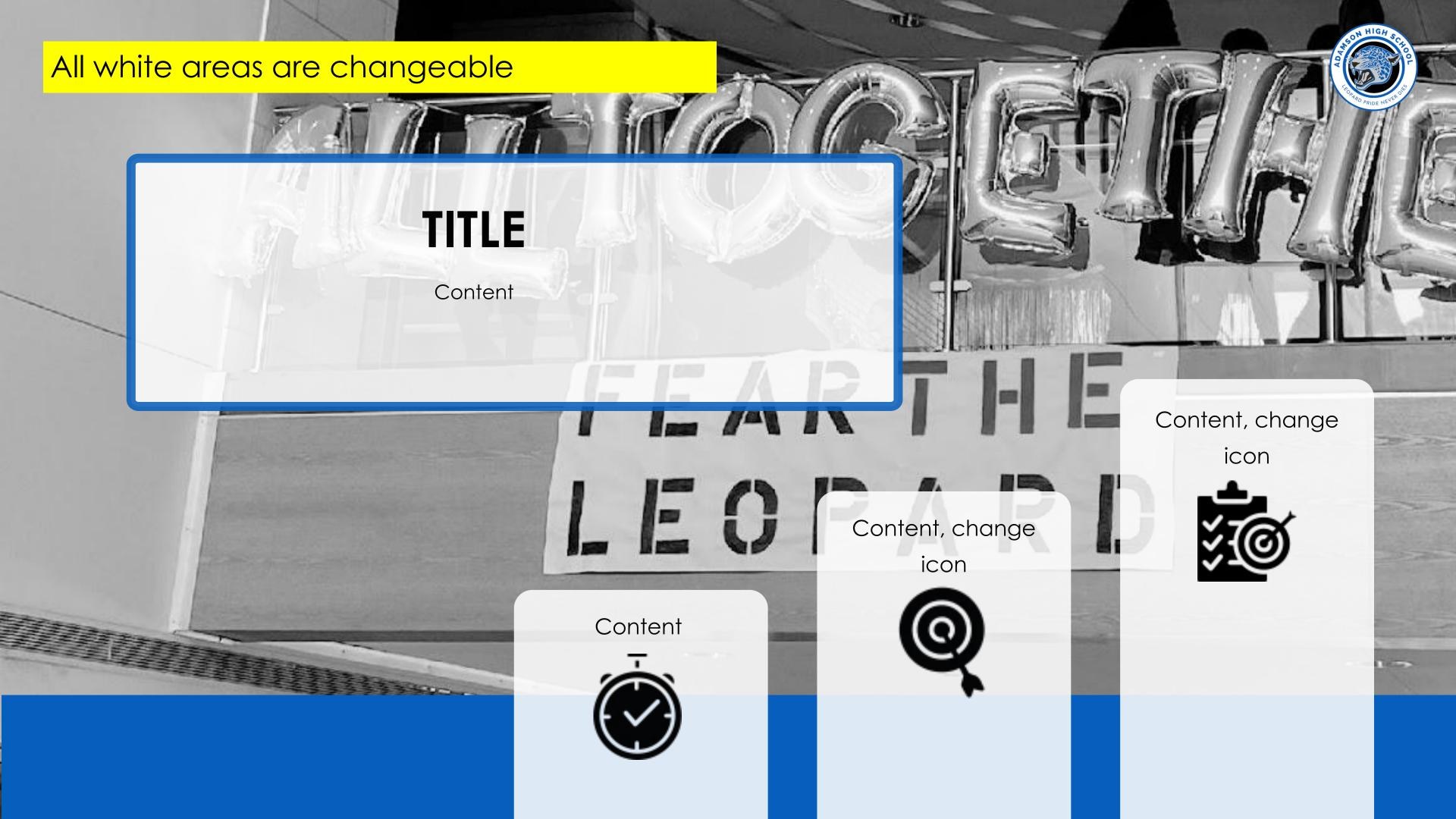
O2 Content 2

O3 Content 3





The graphics to the right are changeable **Delete this**



Everything is changeable here, it's a timeline

February

Lorem ipsum dolor sit amet, consectetur adipiscing elit. Duis vulputate nulla at ante rhoncus, vel efficitur felis condimentum. Proin odio odio.

April

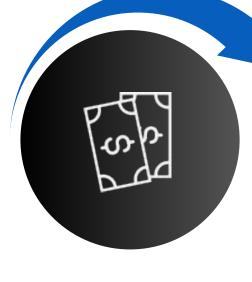
Lorem ipsum dolor sit amet, consectetur adipiscing elit. Duis vulputate nulla at ante rhoncus, vel efficitur felis condimentum. Proin odio odio.

July

Lorem ipsum dolor sit amet, consectetur adipiscing elit. Duis vulputate nulla at ante rhoncus, vel efficitur felis condimentum. Proin odio odio.













January

Lorem ipsum dolor sit amet, consectetur adipiscing elit. Duis vulputate nulla at ante rhoncus, vel efficitur felis condimentum. Proin odio odio.

March

Lorem ipsum dolor sit amet, consectetur adipiscing elit. Duis vulputate nulla at ante rhoncus, vel efficitur felis condimentum. Proin odio odio.

May

Lorem ipsum dolor sit amet, consectetur adipiscing elit. Duis vulputate nulla at ante rhoncus, vel efficitur felis condimentum. Proin odio odio.







Content

Everything is changeable here, including the icons

TITLE

Lorem ipsum dolor sit amet, consectetur adipiscing elit. Duis vulputate nulla at ante rhoncus, vel efficitur felis condimentum. Proin odio odio.





Lorem ipsum dolor sit amet, consectetur adipiscing elit. Duis vulputate nulla at ante rhoncus, vel efficitur felis condimentum. Proin odio odio.

Lorem ipsum dolor sit amet, consectetur adipiscing elit. Duis vulputate nulla at ante rhoncus, vel efficitur felis condimentum. Proin odio odio.





TITLE

Content



Content is changeable here. **Delete this**



TITLE

Lorem ipsum dolor sit amet, consectetur adipiscing elit. Duis vulputate nulla at ante rhoncus, vel efficitur felis condimentum. Proin odio odio.

80% 20% ***







TITLE

Content



Lorem ipsum dolor sit amet, consectetur adipiscing elit. Duis vulputate nulla at ante rhoncus, vel efficitur felis condimentum. Proin odio odio.



Content



Lorem ipsum dolor sit amet, consectetur adipiscing elit. Duis vulputate nulla at ante rhoncus, vel efficitur felis condimentum. Proin odio odio.

Content 2


Content



Lorem ipsum dolor sit amet, consectetur adipiscing elit. Duis vulputate nulla at ante rhoncus, vel efficitur felis condimentum. Proin odio odio.

Content 3

Content



Lorem ipsum dolor sit amet, consectetur adipiscing elit. Duis vulputate nulla at ante rhoncus, vel efficitur felis condimentum. Proin odio odio.



TITLE

Content



Title

Content

Extra Optional Content

Extra Optional Content



IIIIE



Content



Content





Everything is changeable here, including the graph.

delete this

TITLE

01

02

Planning

Lorem ipsum dolor sit amet, consectetur adipiscing elit.
Duis vulputate nulla at ante rhoncus, vel efficitur felis condimentum. Proin odio odio.

03

Analysis

Lorem ipsum dolor sit amet, consectetur adipiscing elit.
Duis vulputate nulla at ante rhoncus, vel efficitur felis condimentum. Proin odio odio.

Competitive

Lorem ipsum dolor sit amet, consectetur adipiscing elit.
Duis vulputate nulla at ante rhoncus, vel efficitur felis condimentum. Proin odio odio.

04

Execution

Lorem ipsum dolor sit amet, consectetur adipiscing elit.
Duis vulputate nulla at ante rhoncus, vel efficitur felis condimentum. Proin odio odio.

05

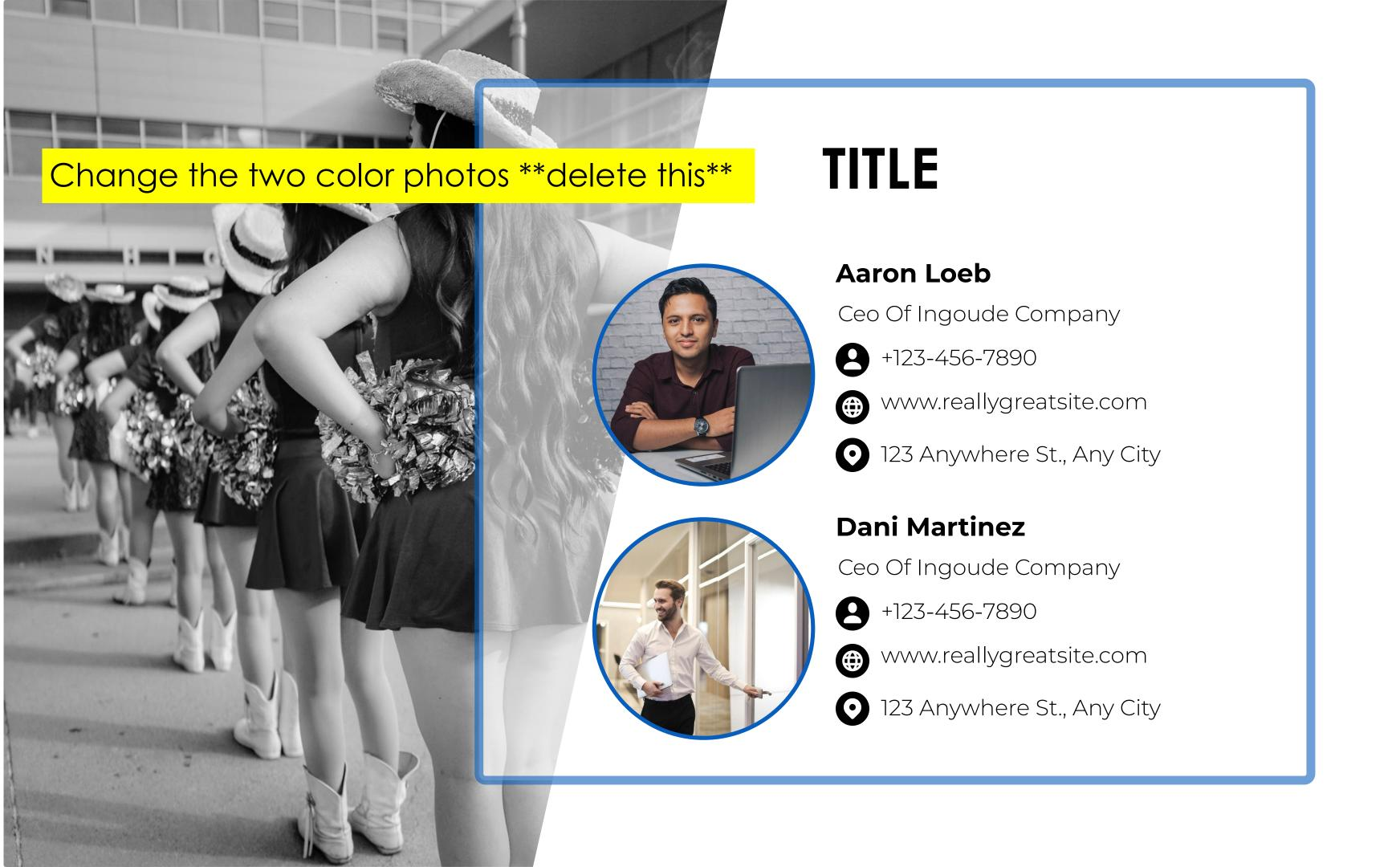
Growth

Lorem ipsum dolor sit amet, consectetur adipiscing elit.

Duis vulputate nulla at ante rhoncus, vel efficitur felis condimentum. Proin odio odio.































You can copy and paste these icons in previous slides

RESOURCE PAGE

