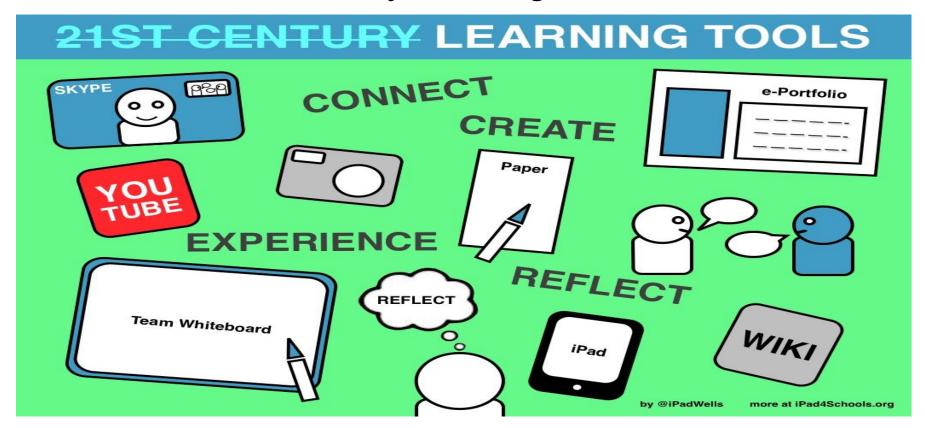




- PhD in Educational Psychology from University of Kentucky
- Lecturer, School of Educational Studies at University of Washington-Bothell

An end to 21st century learning tools



"The best app for your coursework is not a single app."

Beth Holland





Image credit: https://www.edutopia.org/blog/building-your-tech-ecosystem-beth-holland

Leveraging padlet for your classroom needs



Some considerations

Student voice



Authentic audience -- fellow peers

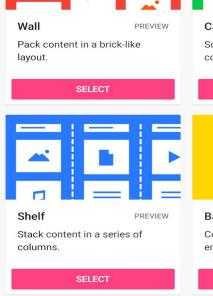
Accessible via different digital devices

Customizable

Aesthetically pleasing

Make a padlet

Start with a blank ...















Grid PREVIEW

Arrange content in rows of boxes.

SELECT







Мар	PREVIEW	
Add content to points	on a map.	
OF! FOT		



Timeline	PREVIEW	
Place content along a horizontal line.		
SELECT		

Use this backchannel for questions/comments

https://tinyurl.com/elearning-uwb-2020

How I use this tool for learning and understanding?

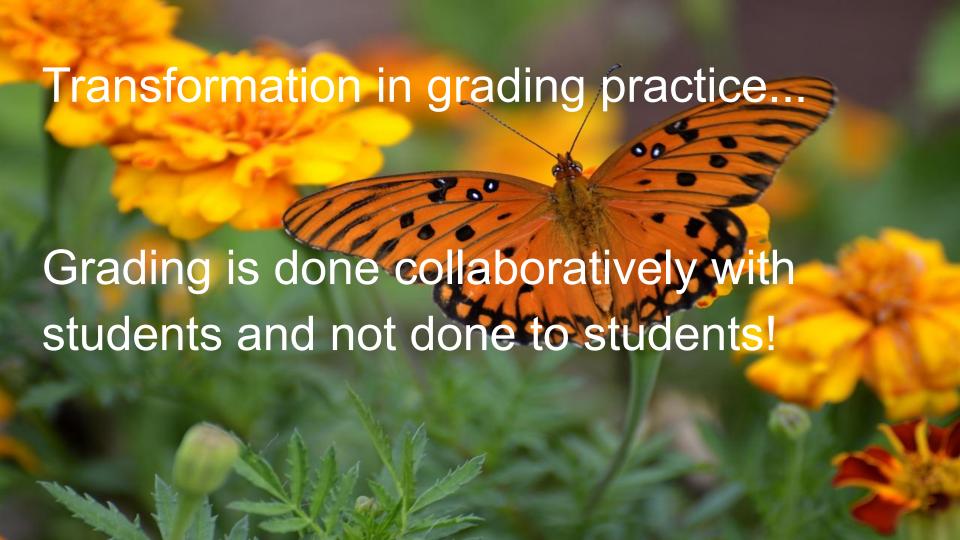
Getting students in the zone with entry tickets https://saritashukla.padlet.org/syos0133/4hbf07txdz3s

Summarizing big ideas with exit tickets https://saritashukla.padlet.org/syos0133/yber2g760itd

Promoting collaboration with peers https://saritashukla.padlet.org/syos0133/fz36fu8srv8w

Archiving Student Presentations https://saritashukla.padlet.org/syos0133/b5fe8oj9w5ne

Classroom Feedback for Future Students https://saritashukla.padlet.org/syos0133/7xadcxfdfp9k



Where I want to go next...

How can I take all these different threads of learning available via different tools and create a tapestry of integrated learning across them?

