

# Welcome to Curriculum Night 11/17/2022 Digital Skills & Online Safety



Ms. Mack Media Specialist / ILT Teacher Olds Elementary School





## STANDARD: Safety & Ethical Issues

K.SE.1 Remember safety and ethical issues related to the responsible use of information and technology resources.

**K.SE.1.1** Identify examples of responsible use and care of technology hardware and software.

K.SE.1.2 Remember Internet safety rules.

**K.SE.13** Recognize the importance of respect for the work of others.





- 1. Faux Paw the Techno Cat
- 2. Smartie Penguin
- 3. BrainPop, Jr.
- 4. NetSmartz
- 5. ABCya









### STANDARD: Safety & Ethical Issues

1.SE.1 Understand safety and ethical issues related to the responsible use of information and technology resources.

1.SE.1.1 Use technology hardware and software responsibly.

1.SE.1.2 Explain why safety is important when using the Internet.

1.SE.1.3 Recognize the need to obtain permission or give credit when using intellectual property of others.

- 1. Faux Paw the Techno Cat
- 2. BrainPop, Jr.
- 3. NetSmartz Kids
- 4. ABCya













# K-1 Digital Skills

Technology Terminology



Practice clicking on mouse pad

Practice typing





Right Click



# STANDARD: Safety & Ethical Issues

2nd - 3rd Grade

2.SE.1 Understand issues related to the safe, ethical, and responsible use of information and technology resources.

2.SE.1.1 Use technology hardware and software responsibly.

2.SE.1.2 Explain why safe use of electronic resources is important.

2.SE.1.3 Use simple citation rules for print and electronic resources.

3.SE.1 Understand issues related to the safe, ethical, and responsible use of information and technology resources.

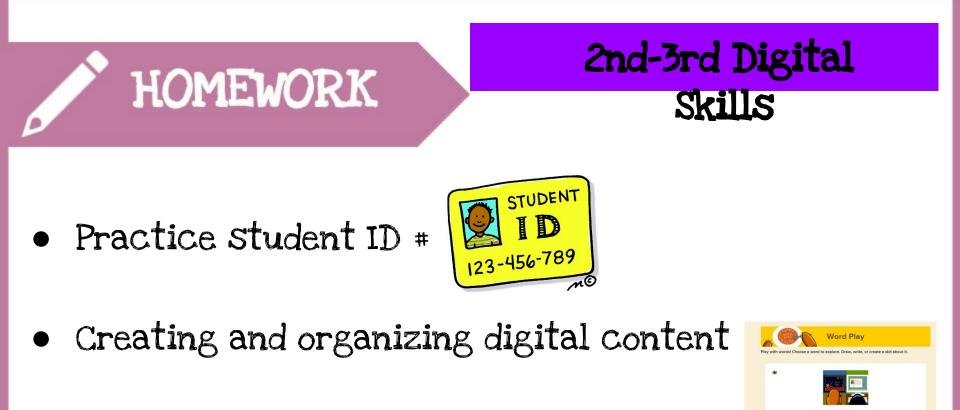
3.SE.1.1 Understand the guidelines for responsible use of technology hardware.

3.SE.1.2 Understand ethical behavior (copyright, not plagiarizing, netiquette) when using resources.

3.SE.1.3 Understand internet safety precautions (personal information, passwords, etc.).

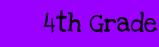
#### Cc Dd Ee Ff Gg Hh Ii Jj KK Ll Mm Nn Oo Pp Qq Rr Ss Tt Uu Vv Wv **Resources**: INTERNET SAFETY BrainPop/Jr. with Annie & Moby Netsmartz NearPod ABCva YouTube Safe Online Behavior: K-5 Grade(s) Cyberbullying: K-5 Grade(s) Time to Climb Time to Climb Time Clink Time Climb Safe Online Cyberbullying Behavior

YouTube
Responsible Use of Technology for Kids ...



Practice typing complete sentences
and punctuation
Keyboard Practice





# STANDARD: Safety & Ethical Issues

4.SE.1 Understand issues related to the safe, ethical, and responsible use of information and technology resources.

4.SE.1.1 Understand the guidelines for responsible use of technology hardware.

4.SE.1.2 Understand ethical behavior (copyright, not plagiarizing, netiquette) when using resources.

4.SE.1.3 Understand Internet safety precautions (personal information, passwords, etc.).

- 1. BrainPop
- 2. Netsmartz
- 3. NearPod
- 4. ABCya
- 5. YouTube Tutorials







YouTube
Responsible Use of Technology for Kids ...





# STANDARD: Safety & Ethical Issues

5.SE.1 Understand issues related to the safe, ethical, and responsible use of information and technology resources.

5.SE.1.1 Understand the guidelines for responsible use of technology hardware.

5.SE.1.2 Understand ethical behavior (e.g., copyright, not plagiarizing, netiquette) when using resources.

5.SE.1.3 Understand Internet safety precautions (e.g., personal information, passwords, etc.).

- 1. BrainPop / Primary Sources
- 2. Netsmartz
- 3. NearPod
- 4. ABCya
- 5. YouTube Tutorials







YouTube
Responsible Use of Technology for Kids ...






# 4th-5th Digital Skills

• Use credible online sources

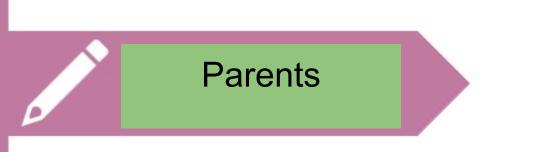


• Digital portfolios



• Practice typing paragraphs and citation





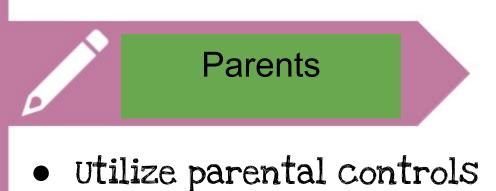


- Talk to your child(ren) about Internet Safety and Predators.
- Set rules and guidelines regarding usage

• Keep the computer in an open area




 Create separate accounts on your computer for each user.





Monitor computer activity / age- appropriate sites





• Create a safe space for your child to talk with you about inappropriate things they see or accidentally click on the Internet

