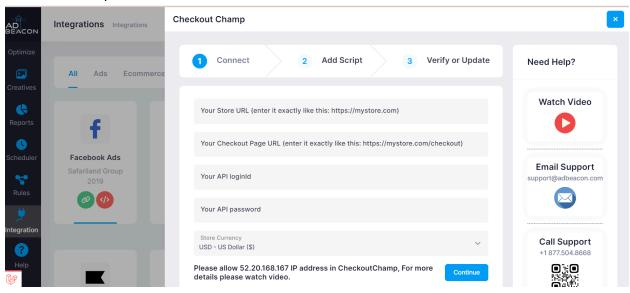
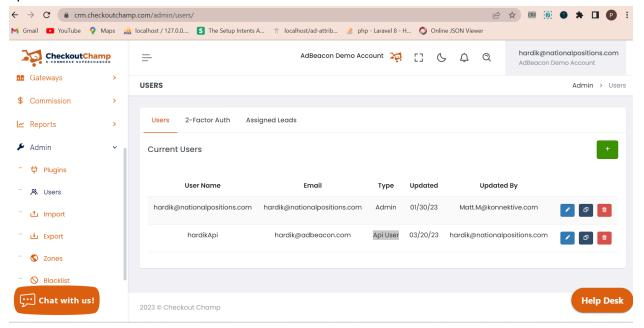
AdBeacon CheckoutChamp integration

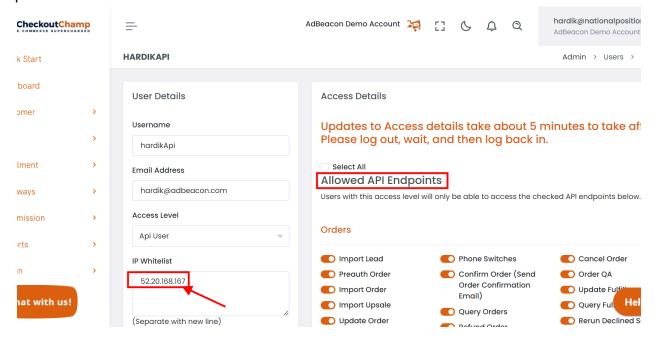
Step 1: Login to AdBeacon, select the group and Go to the Integration page. Click on CheckoutChamp



Step 2:
Get API loginId and Password from https://crm.checkoutchamp.com/ > CRM > Admin > Users > Api User:



Step 3: Edit API user, whitelist **52.20.168.167** and **54.175.54.13** IPs, and allow API endpoints permissions.



Request exact endpoints from dev

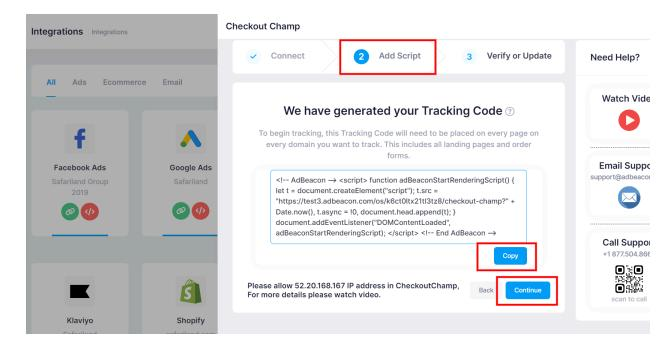
Step 4:

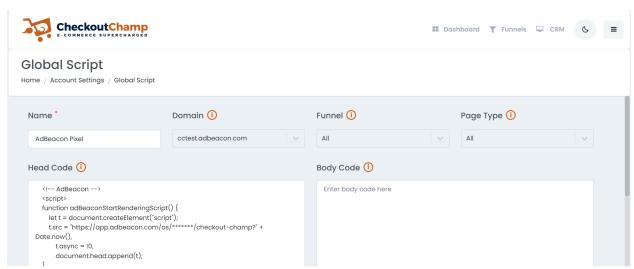
After filling up the form go to step - 2 in AdBeacon form and copy the AdBeacon script and install it into all the checkout champ pages and Publish Changes.

To add the AdBeacon script into checkout champ,

- Please go to the Account Settings > Global Script.
- Click on the Add New Script button.
- In the Head code section, paste the script copied from AdBeacon.

And then, In AdBeacon verify the script.





Checkout Champ LLC © 2023